Full Height Gate Jowisz CP-PT400 YSA



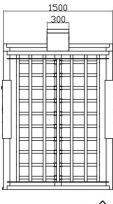
This is a classic full height turnstile with a unique structural design for the top cover, and the guardrail adopts a fully enclosed structure, making the product stronger and safer. The classic combination of Sean Black paint and stainless steel is even more innovative. The unique shaped column box integrates with the overall product, with a large internal space that can easily install any large-sized thirdparty access control device.

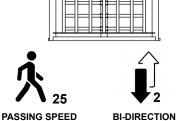


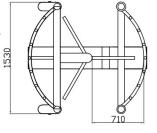
TECHNICAL SPECIFICATIONS

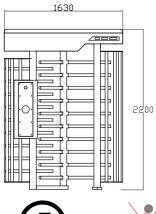
Dimension	1650*1500*2200mm (5.41*4.92*7.22ft) (standard)	
Passage Width	710mm (2.32ft) (standard)	
Passage Height	2000mm (2.13ft) (standard)	
Frame Material	304 stainless steel and iron with powder coated (standard), 316 stainless steel (optional)	
Mechanism	Mold Mechanism with hydraulic damper	
Drive	Semi-auto operation for rotor gate with solenoid	
Operation voltage	DC 24V	
Power Supply	100V-240V 50/60Hz	
Open Signal	Passive Relay (Dry Contact)	
Communication	RS232/RS485	
Working Direction	Bi-directional (standard), Unidirectional	
Fire/Emergency	Free to entry and exit (standard), Entry/exit direction locked and free to exit/entry (optional)	
Working Temperature	-40°C ~ 60°C	
Working Environment	Indoor and Outdoor	
Anti-pass back	It will lock when turn to 60 degree to prevent reservely turning	
Controller	with LCD display	
Relative Humidity	95% Maximum	

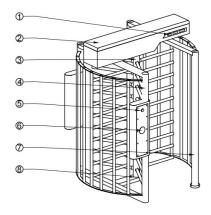












① Lane Status Indicator

- ② Top Casing with control mechanism
- ③ Rotor with barrier rods ④ Enclosure wall
- **(5)** LED RGB
- 6 Card reader location ⑦ Access way wall
- (8) Fixing base





TEMPERATURE RANGE

POWER SUPPLY

110V-220V

ANTI-TAILGATING

PROTECTIVE LEVEL



CUSTOMIZATION

Reader pillar can be customized to fit any reader



dimensions





	_
•	_
	<u> </u>
	_
	_
a second	_

Size modification

The gate can be ordered in a different size. A larger version is available with two passageways (double gate).

LOGO can be customized

Logo can be printed on metal nameplates and attached to gates.

Provide us with the dimensions of the card

reader/scanner or other access control reader and we will customize the cutout according to its



Chassis color can be customized

Supports paint coated or galvanized. RGB, RAL or Pantone number required.

Gray







Other customizabel Options


- Gate dimensions can be customized according to the site.
- Material optional: 304 stainless steel, 316 stainless steel (wet environment), iron with powder coated and galvanized (color can be customized).
- LED colors can be customized.
- Swipe card icon can be cancelled.
- Customized 3D drawings are available based on the site photos.
- OEM&ODM service is available.

Black

Green

Gold

OPTIONAL ACCESSORIES



Mounting Base & Canopy

Optional: 1. Mounting base (for above floor wiring) ; 2. Forklift base (for temporary events); 3. Lights can be added to the canopy.





ACCESS CONTROL SYSTEM

Our gates come with relay signals and RS485/RS232 interfaces. You can use your own access control system, or we can provide a complete access control system to you.



















www.bramkiobrotowe.eu

office@cartpoland.pl

CartPoland Sp. z o.o. ul. Olszowa 5, 05-300 Wólka Mińska